

FABRIC SOFTENER

party parts in the same

110111010-0-0

Seale & Associates

CLEANING PRODUCTS INDUSTRY Q3 2023 VALUATION UPDATE



Introduction

We are pleased to share our Cleaning Products Industry Multiples Valuation Update for Q2 2023.

At Seale & Associates, we are committed to providing process-driven solutions designed to optimize value and achieve our client's strategic objectives in a range of transactions including Mergers, Acquisitions, Divestitures and Carve-Outs, Business Sales, Recapitalizations, and Joint Ventures, among other corporate finance and strategy consulting services.

Over the course of 25 years, we have successfully served clients all over the world, and we are delighted to continue providing investment banking advisory services to our Cleaning Products Industry clients who are looking to grow through acquisitions or optimize their portfolios through strategic divestitures.

Seale has extensive experience advising leading multinational companies, private equity firms, and family-owned businesses across a wide range of industries.





James A. Seale | President jseale@sealeassociates.com



Brett M. Carmel | Senior Managing Director bcarmel@sealeassociates.com



Robert Whitney | Managing Director rwhitney@sealeassociates.com



Sergio Garcia del Bosque | Managing Director sgarcia@sealeassociates.com



Carlos Hernández | Managing Director chernandez@sealeassociates.com



Alejandro Montemayor | Vice President amontemayor@sealeassociates.com

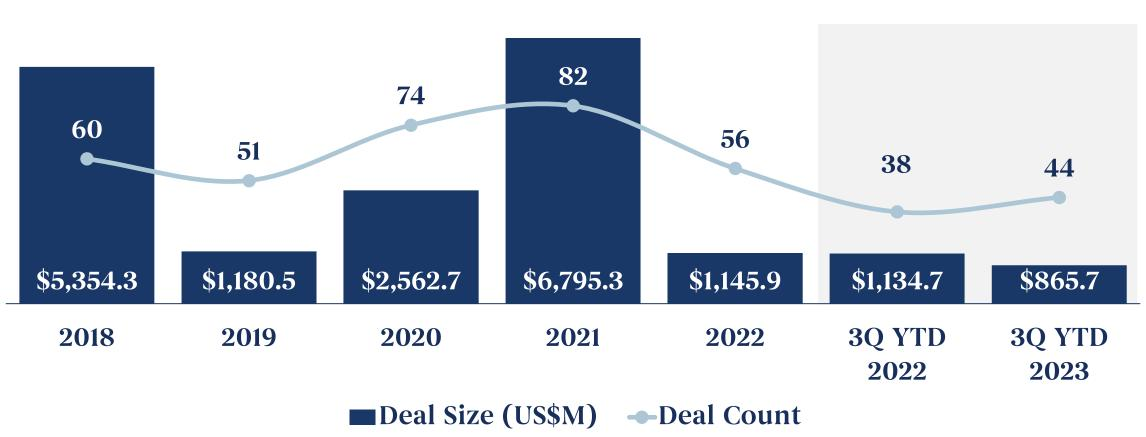


Household Products Industry Overview, M&A Trends, and Market Intelligence

Household Products Industry Overview

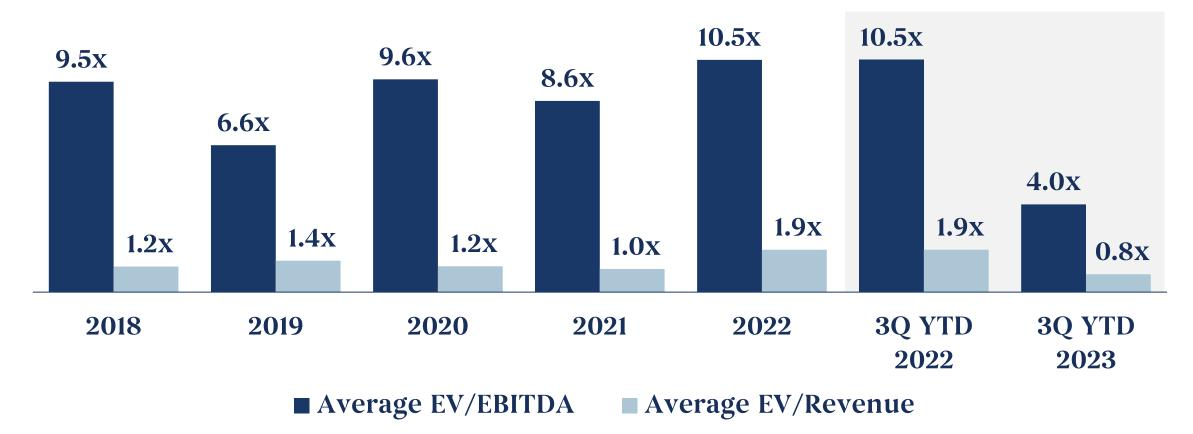
- The global household products market is expected to grow from US\$247.9B in 2022 to US\$334.2B in 2029, representing a CAGR of 4.4%
- Demand for cleaning products is growing, driven by consumer awareness of the importance of hygiene and the spread of infectious diseases. This is particularly true after the COVID-19 pandemic, which has led to a heightened focus on cleanliness and sanitation.
- All-purpose disinfectants are a popular choice for time-strapped consumers looking for a convenient way to maintain high standards of hygiene and cleanliness.
- Sustainability is becoming increasingly important for consumers when purchasing cleaning products. This is evident because nearly 40% of U.S. shoppers now prioritize purchasing eco-friendly cleaning products.
- Extending manufacturing lines to include natural and eco-friendly products and packaging options is one-way companies can evolve to meet changing consumer preferences.
- Dishwashing products and surface cleaners are the two most lucrative global cleaning products market segments.
- E-commerce is playing an increasingly important role in the market.
- The cleaning products industry is undergoing a wave of consolidation. This is driven by several factors, including the need for companies to expand their geographic reach, gain access to new technologies and products, and reduce costs.

Source: Statista, Fortune Business Insights, Spherical Insights, Capital IQ



Household Products Industry M&A Deal Size and Volume

Household Products Industry M&A Average EV/EBITDA and EV/Revenue








Cleaning Products Industry Global Comparable Public Companies

	Country	Market	Enterprise	Revenue	EBITDA	Annual Average EV/EBITDA		Third Quarte Sep. 30, 202			
Company			Cap. US\$M	Value US\$M	US\$M	Margin	2021	2022	EV/ EBITDA	E' Reve	
Albaad Massuot Yitzhak Ltd	Albaad	ISR	\$47	\$267	\$415	7.6%	5.2x	11.7×	8.5x	0.	
Bombril S.A.	BOM BRIV	BRA	\$91	\$170	\$298	15.8%	5.1x	5.0x	3.6x	Ο.	
Jyothy Labs Limited	😽 Jyothy labs	IND	\$1,599	\$1,571	\$310	14.9%	18.6x	22.7x	34.0x	5	
McBride plc	McBride	GBR	\$83	\$286	\$1,085	3.7%	4.6x	11.5x	7.1x	0.	
Net Detergent JSC	R NETCO 150 9001:2015	VNM	\$57	\$50	\$69	9.0%	7.8x	7.6x	8.1x	0.	
Niitaka Co., Ltd.		JPN	\$82	\$60	\$136	6.6%	4.4x	4.3x	6.6x	0.	
Peerapat Technology Public Company Limited	PEERAPAT	THA	\$18	\$28	\$29	16.8%	7.0x	7.9x	5.8x	1.0	
Pental Limited	pental	AUS	\$43	\$45	\$74	9.6%	4.3x	4.3x	6.3x	0.	
PZ Cussons plc	PZ Cussons	GBR	\$723	\$765	\$801	10.8%	11.3x	11.Ox	8.8x	1.0	
Sano Bruno's Enterprises Ltd	sano°	ISR	\$741	\$599	\$527	13.5%	8.9x	9.9x	8.4x	1.	
Excluded from mean and median						Mean Median	5.9x 6.1x	7.1x 8.9x	7.0x 7.6x	0.	

Source: Capital IQ

The table above shows small market capitalization companies

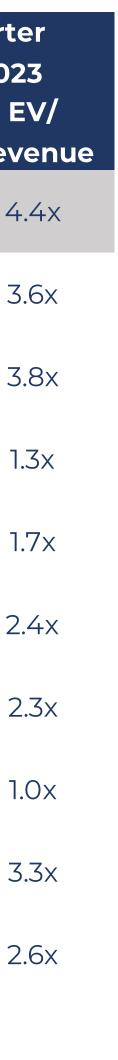




Cleaning Products Industry Global Comparable Public Companies (1/2)

Company		Country	Market	Enterprise Value	Revenue	EBITDA	Annual Average EV/EBITDA		Third Quarte Sep. 30, 202	
company		country	Cap. US\$M	US\$M	US\$M	Margin	2021	2022	EV/ EBITDA	E` Reve
Church & Dwight Co., Inc.	ECH & OTHER	USA	\$22,545	\$24,722	\$5,637	23.0%	19.9x	19.7x	19.1x	4.
Colgate-Palmolive Company	COLGATE-PALMOLIVE	USA	\$58,786	\$67,068	\$18,676	22.1%	16.4x	16.3x	16.3x	3.
Ecolab Inc.	ECELAB	USA	\$48,285	\$56,821	\$14,764	21.0%	24.5x	19.3x	18.3x	3.
Henkel AG & Co. KGaA	Henkel	DEU	\$28,033	\$29,956	\$23,719	12.8%	12.0x	9.5x	9.8x	1.3
Kao Corporation	Kao	JPN	\$17,277	\$17,363	\$10,416	11.5%	12.3x	11.2x	14.5x	1.1
Kimberly-Clark Corporation	Simberly-Clark	USA	\$40,870	\$48,786	\$20,346	20.6%	12.0x	13.4x	11.6x	2.4
Kimberly-Clark de México, S. A. B. de C. V.	B Kimberly-Clark de Méxic	o MEX	\$6,167	\$6,892	\$3,035	23.3%	10.1x	11.7x	9.7x	2.
Lion Corporation	life.love.	JPN	\$2,811	\$2,543	\$2,662	9.4%	11.4x	7.4x	10.1x	1.(
Reckitt Benckiser Group plc	@ reckitt	GBR	\$50,738	\$60,059	\$18,318	25.3%	15.3x	16.0x	12.9x	3.
The Clorox Company	Ç The Clorox Company	USA	\$16,229	\$18,984	\$7,389	16.5%	15.2x	19.7x	15.5x	2.





Cleaning Products Industry Global Comparable Public Companies (2/2)

Company		Market		Enterprise	Revenue	EBITDA	Annual Average EV/EBITDA		Third Quarte Sep. 30, 202	
		Country	Cap. US\$M	Value US\$M	US\$M	Margin	2021	2022	EV/ EBITDA	E Rev
The Procter & Gamble Company	P&G	USA	\$343,777	\$372,062	\$82,006	26.9%	16.8x	17.5x	16.9x	4
Unilever PLC	Unilever	GBR	\$124,363	\$152,708	\$64,435	19.4%	13.0x	12.5x	12.2x	2.
Excluded from mean and median						Mean Median	12.6x 14.1x	11.0x 14.7x	11.6x 13.7x	2. 2.






Cleaning Products Industry - Global Transactions

Date	Target	Country	Description	Buyer	Seller	% Acquired	Size US\$M	EV/ EBITDA	Re
Sep-23	AIL //	MUS	Manufactures and sells laundry and beauty soap products	quality beverages	-	100.0%	\$1.7	4.0x	
Aug-23	schülke -	DEU	Provides infection prevention products for hand hygiene, skin hygiene, wound care, and surface disinfection	Bitburger Holding and ATHOS Service	TØE	100.0%	-	-	
Jul-23	SOPRONEM SASU	FRA	Provides laundry detergents, dish wash, laundry care, household cleaners, and hydroalcoholic gel		SOPRONEM	100.0%	-	-	
Jul-23	زین للصناعات ZAIN INDUSTRIES	SAU	Manufactures homecare products, including air fresheners, cleaning products, and insecticides	الفـــــد ALFALA	ALUJAIN CORPORATION A SAUDI JOINT STOCK COMPANY	98.8%	\$4.1	-	
Aug-23	PLS	SWE	Manufactures cleaning and hygiene products	NORDIC SURFACE INNOVATION	-	100.0%	-	-	
Aug-23	GROVEKO	NLD	Distributes cleaning and hygiene products	BUN7ZL	-	100.0%	-	-	
Aug-23	Grupo LANLIMP Descentàveis e Limpezo	BRA	Distributes cleaning and hygiene products	BUNZL	-	100.0%	-	-	

Mean Median







0.4x

Selected Transactions Commentary



"It has been a pleasure working with EQT Private Equity over the past years. Together we have strategically re-positioned the business, driven organic growth, and pursued an active M&A agenda with five add-on acquisitions. Perhaps most importantly, we delivered on a sustainability transformation strategy to ensure that we live up to our mission and are set up for sustainable growth. We are grateful for the partnership and are now looking forward to building on this momentum under the ownership of the ATHOS Consortium."

Stefan Kukacka, CEO of Schülke



"Together with NSI, we can intensify our continued work to make PLS a market-leading producer of cleaning and hygiene products in the Nordics. It feels incredibly exciting to take new steps in our development together with our talented employees and our new owner." Marcus Dyberg, CEO of PLS



"I am delighted to welcome these new acquisitions to the Bunzl family. It is very exciting to see the broad range of sectors and end markets represented. This truly demonstrates the great breadth of opportunities that we have around the world for continued acquisition growth through consolidation of our fragmented markets and geographic expansion. Our pipeline remains active, and the strength of our balance sheet supports our ability to continue investing in the significant opportunities that we see."



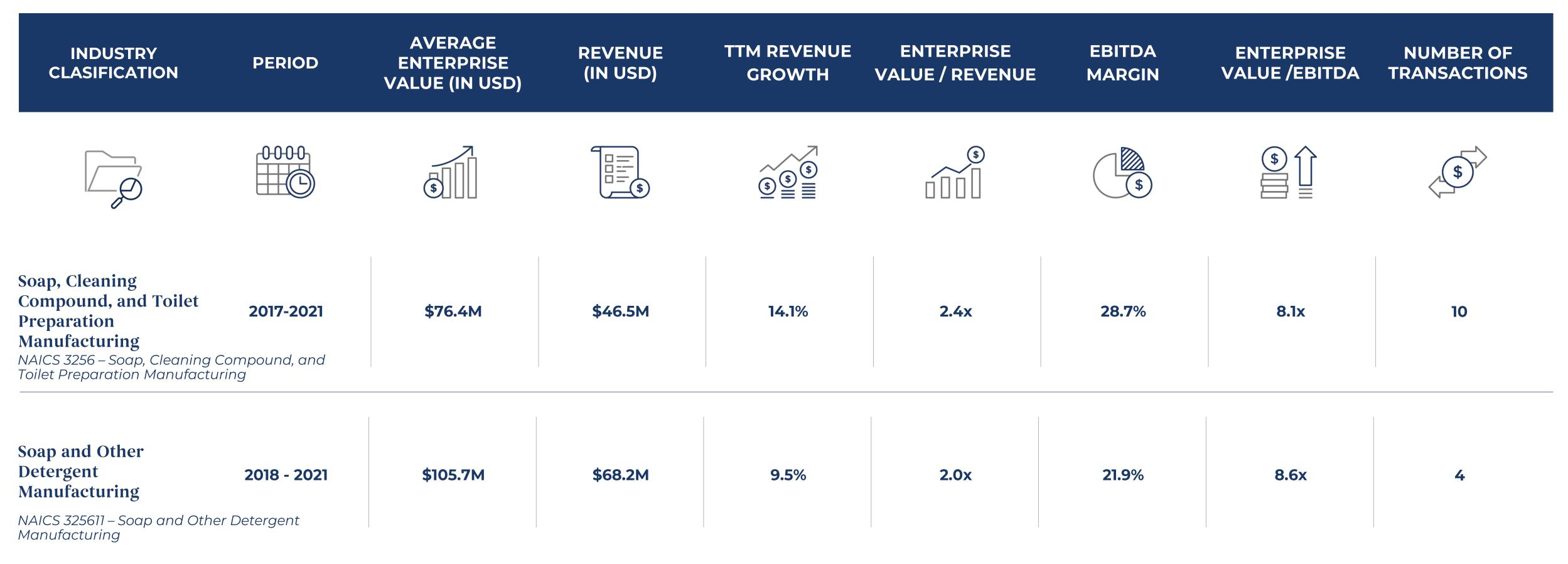








Private Equity Transactions



Notes:

- this blind approach, the data submitted is less likely to be biased or manipulated.

• Data obtained via GF Data, a subscription-based information platform, offering detailed information and metrics about the transactions of Private Equity funds in the U.S. • The data is provided under a blind confidential format. Users of the data are unable to identify the exact company and transaction corresponding to the transaction details. Given





Sign up for M&A insights

One of our core capabilities is to deliver sector-specific intelligence designed specifically for industry leaders, private equity firms, and their advisors. Our industry reports and featured articles deliver real-time access to key industry data, including:



Emerging industry trends

Quarterly reports covering 30+ industries Monthly reports for the U.S., Mexico, and Colombia



Analysis of transactions and market trends

Valuable insights for industry leaders

Receive email updates with our proprietary data, reports, and insights as they're published for the industries that matter to you the most

SUSCRIBE

10







Sector Relevant Experience

Extensive M&A transaction experience, including:

- Provided **corporate finance** advisory services to the shareholders of Key Quimica, a leading Mexican manufacturer and distributor of cleaning products
- Provided corporate finance advisory services to Organizacion **Reynera**, a Mexican market leader in the design, manufacture, sale, and distribution of consumer cleaning products
- Provided **acquisition** advisory services to **FEMSA** a Mexican conglomerate operating in various industries, on the sale of its division Quimiproductos a manufacturer of chemical products to Ecolab a provider of water, hygiene, and infection prevention solutions and services
- Provided corporate finance advisory services to Church & Dwight a leading manufacturer of household, personal care, and specialty products











Mandatos Representativos





Asesor de Compañías Líderes a Nivel Mundial









Honeywell































CLEANING PRODUCTS Q2 2023









Headquarters

901 N. Glebe Road 5th Floor Arlington, Virginia

Mexico City Office

Av. Javier Barros Sierra 495 **3rd Floor** Park Plaza III Mexico City, Mexico

Monterrey Office

Av. Lázaro Cárdenas 2225 3rd Floor San Pedro Garza García, N.L

Please contact us if you would like further information about M&A trends and/or specific transaction multiples for your industry

© Seale & Associates

Washington, D.C. | Miami | Cincinnati | Mexico City | Monterrey





Creative Solutions. Trusted Advice.

For over 25 years, Seale & Associates has served leading public and private companies from around the world and operating in a broad range of industries with a high level of quality, integrity and independence while presenting innovative ideas and trusted solutions to address their most complex dealings.



YEARS OF **EXPERIENCE**

\$50B+

TRANSACTIONS GLOBALLY

Trusted Advisor to Leading Companies Worldwide

We have worked repeatedly with many of the most well-



SERVICES AND SOLUTIONS

Mergers & Acquisitions	Due Diligence / Support
Divestitures	Expert Witness Testimony
Joint Ventures / Alliances	Corporate Finance Adviso
Recapitalizations	Strategy Consulting





Seale & Associates Creative Solutions. Trusted Advice.

