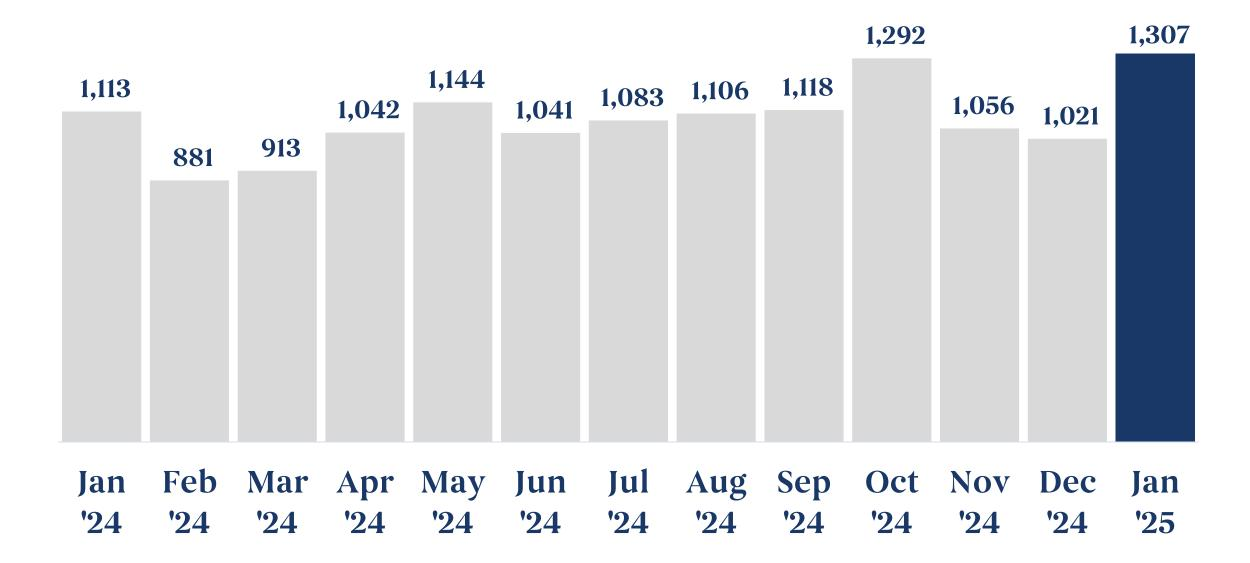


Summary of Mergers & Acquisitions in the U.S.

During January 2025, 1,307 transactions were announced in the U.S., 17.4% more than in January 2024.

Disclosed Deal Volume in the U.S.

Number of Transactions per Month



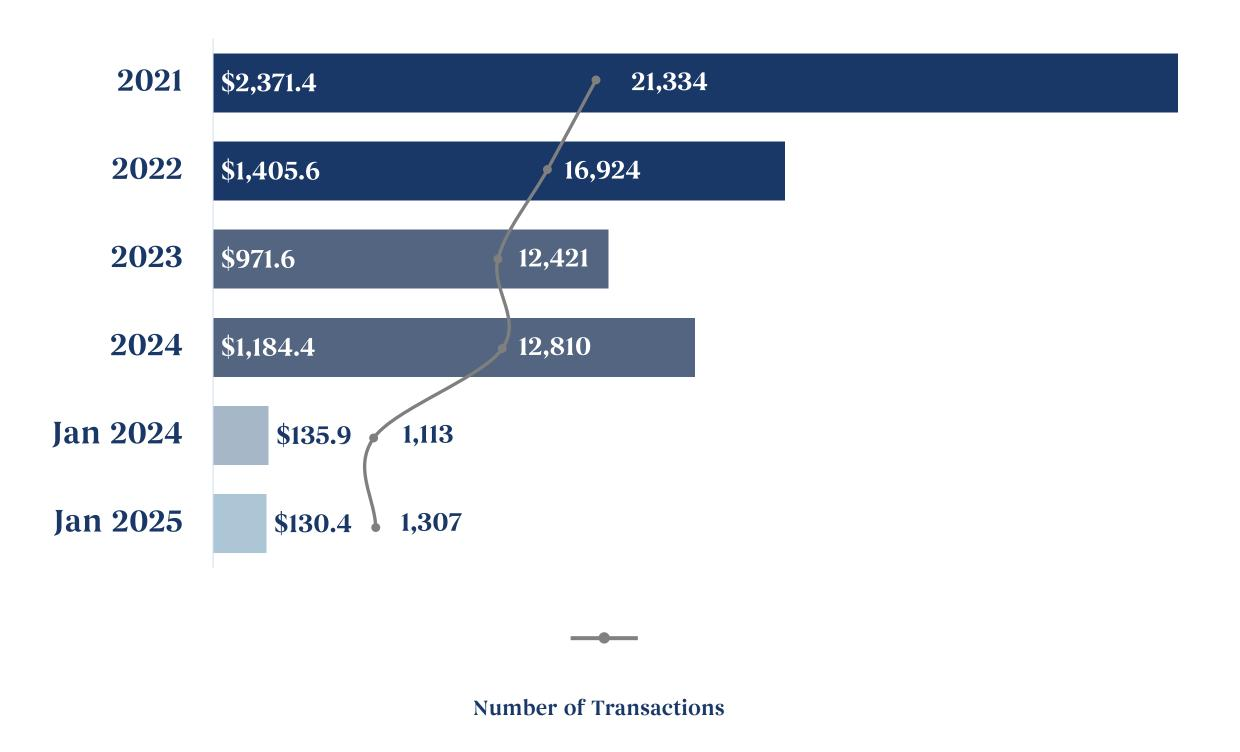


Number of Transactions

Disclaimer: Includes announced transactions subject to customary closing conditions and regulatory approvals **Source:** Capital IQ

Disclosed Deal Volume and Value of Acquisitions in the U.S.

Annual Transactions (US\$ Billion)



If you would like to receive in-depth valuation information on specific industries, please email us by clicking here: 🖂

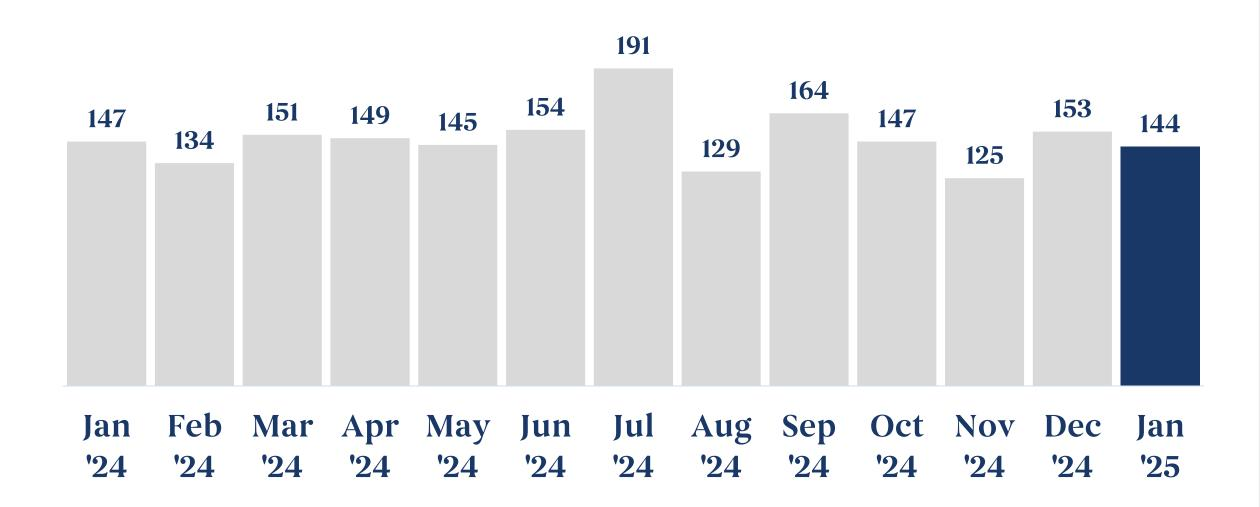


Summary of Acquisitions Abroad by U.S.-based Companies

During January 2025, 144 acquisitions were announced by U.S.-based companies abroad, 2.0% less than in January 2024.

Disclosed Deal Volume by U.S.-based Companies Abroad

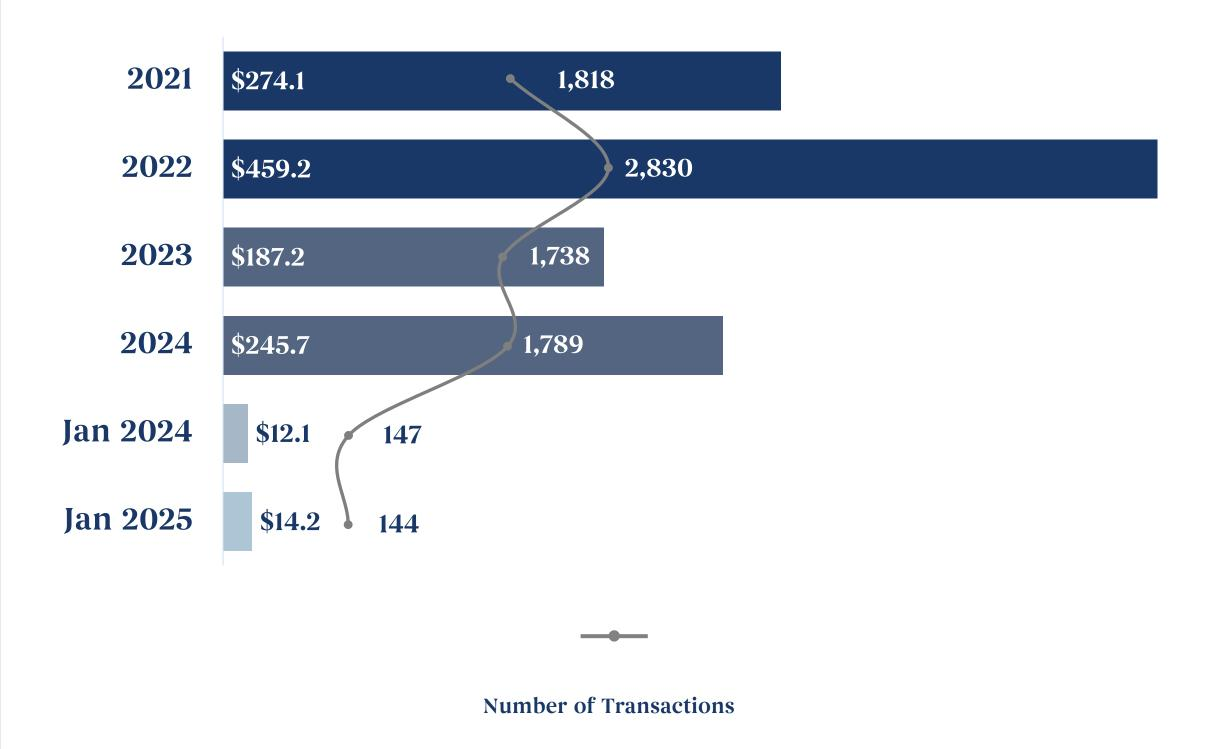
Number of Transactions per Month





Disclaimer: Includes announced transactions subject to customary closing conditions and regulatory approvals **Source:** Capital IQ

Disclosed Deal Volume and Value of Acquisitions by U.S.-based Companies Abroad Annual Transactions (US\$ Billion)



If you would like to receive in-depth valuation information on specific industries, please email us by clicking here: 🖂

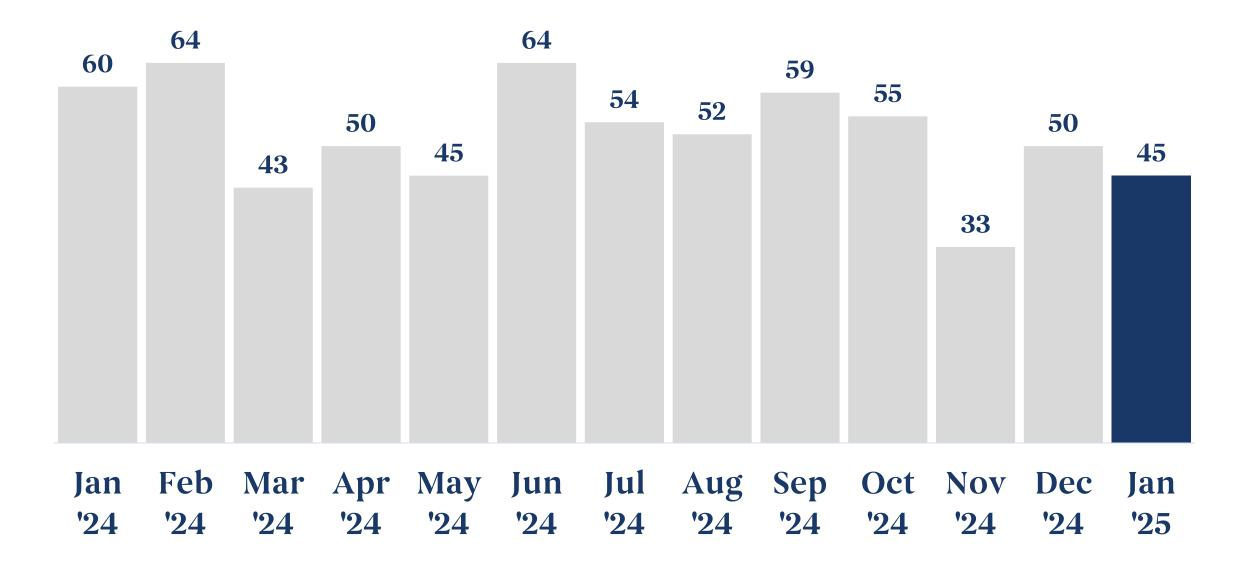


Summary of Divestitures Abroad by U.S.-based Companies

During January 2025, 45 divestitures were announced by U.S.-based companies abroad, 25% less than in January 2024.

Disclosed Deal Volume of Divestitures by U.S.-based Companies Abroad

Number of Transactions per Month

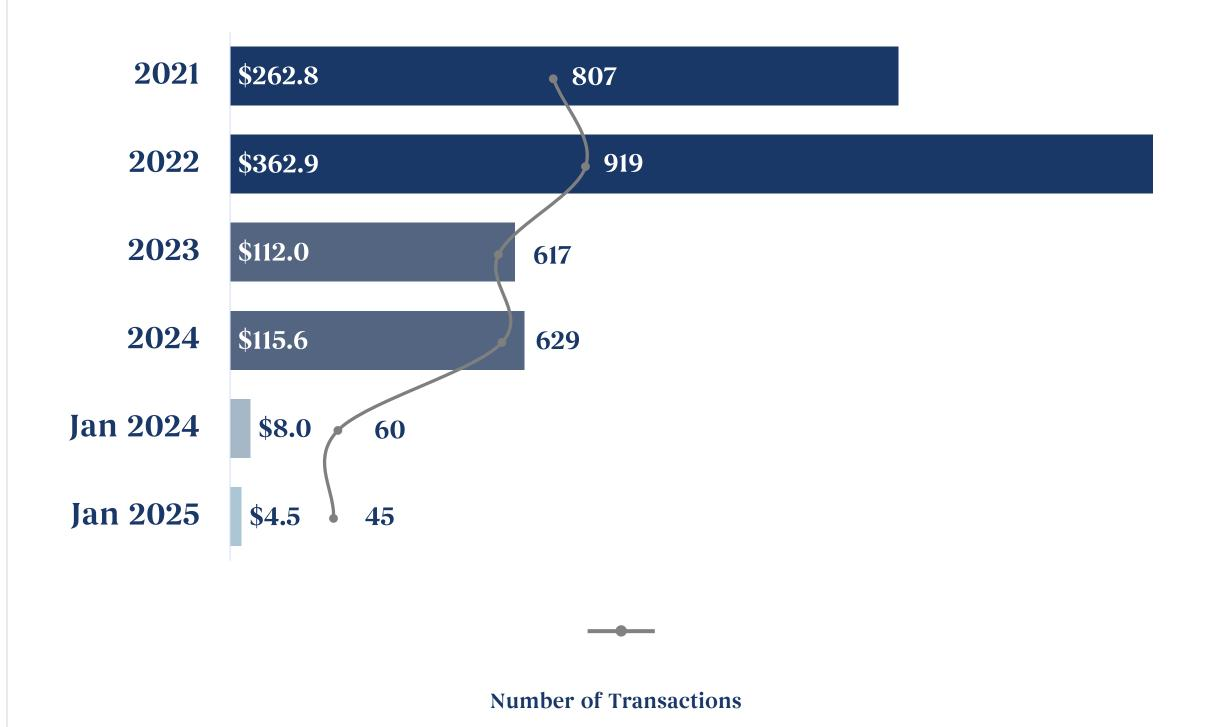




Number of Transactions

Disclaimer: Includes announced transactions subject to customary closing conditions and regulatory approvals **Source:** Capital IQ

Disclosed Deal Volume and Value of Divestitures by U.S.-based Companies Abroad Annual Transactions (US\$ Billion)



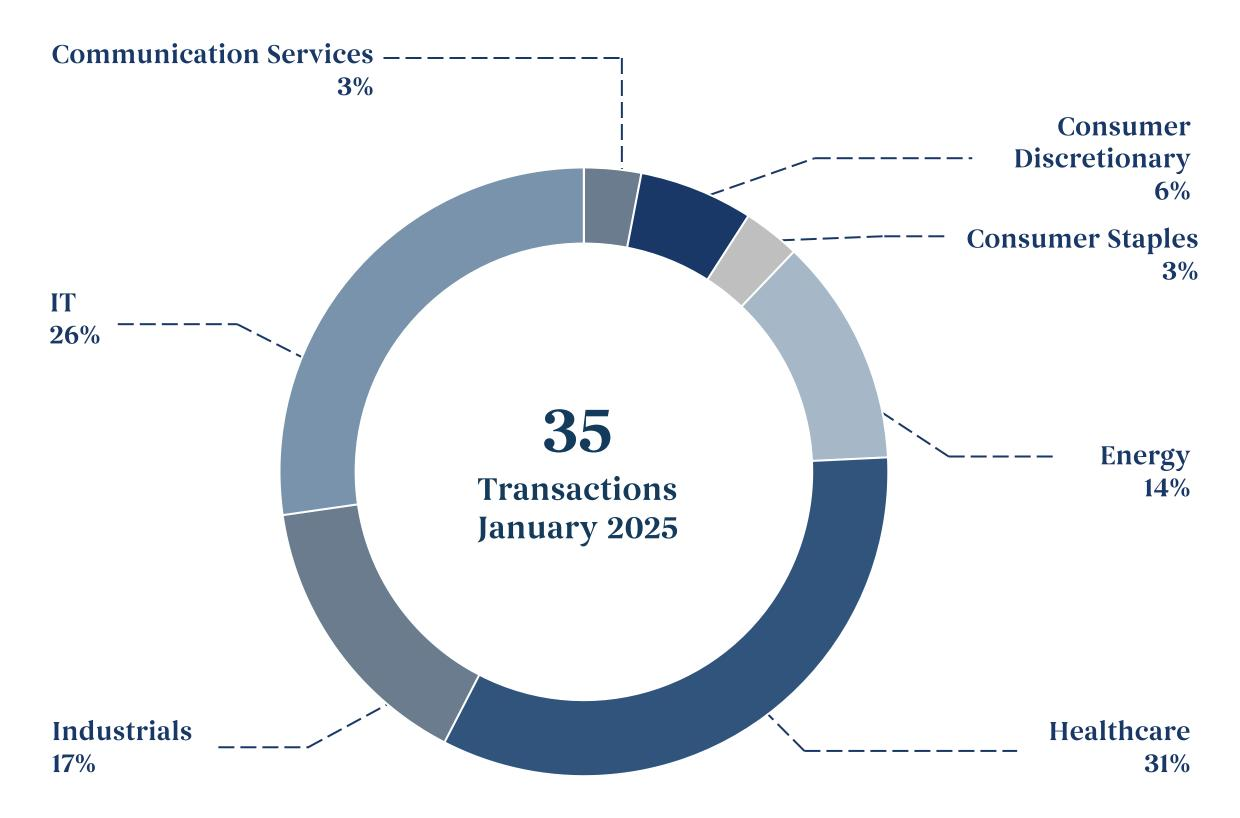
If you would like to receive in-depth valuation information on specific industries, please email us by clicking here: 🖂



Summary of US\$50M-US\$2B Deals by Industry

U.S. Transactions by Sector

Percentage of Transactions January YTD '251

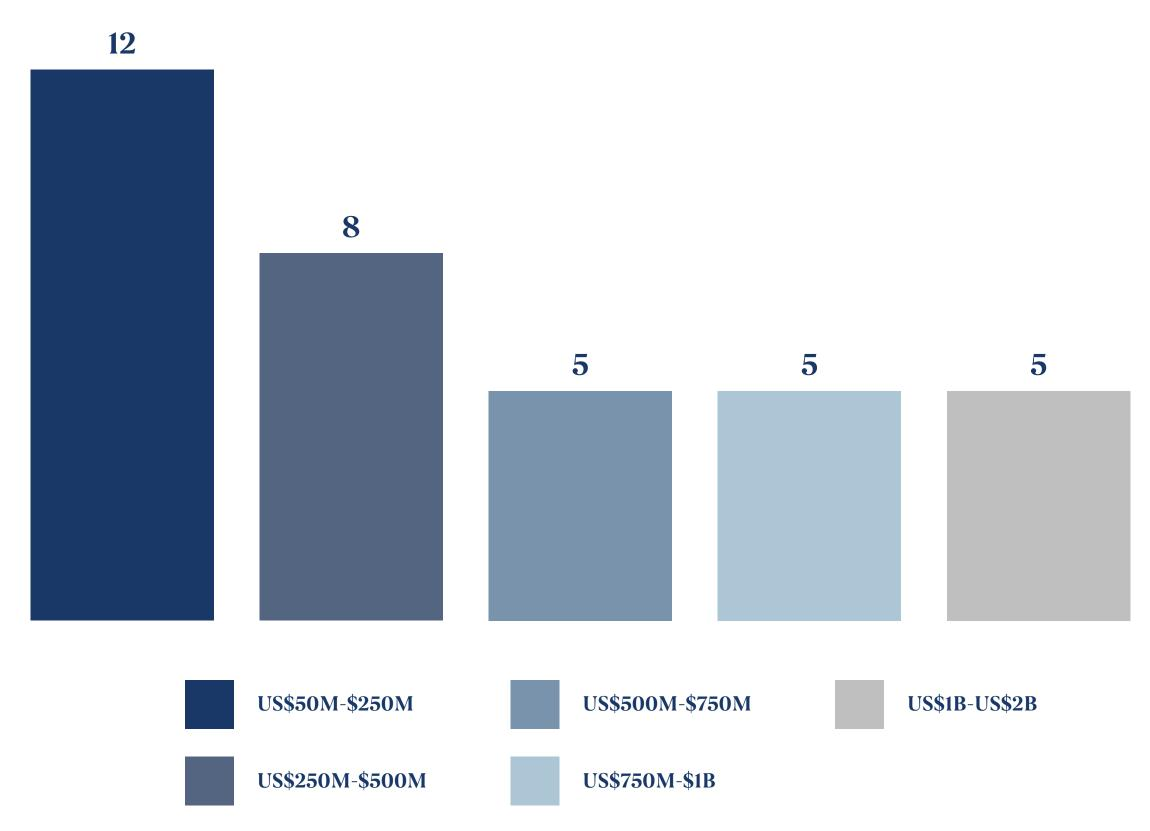


¹This page only considers transactions with disclosed enterprise values larger than US\$50M and below US\$2B, where the acquired equity stake was larger than 51%. Excludes financials and real estate. Please contact us for more information on a particular sector

Disclaimer: Includes announced transactions subject to customary closing conditions and regulatory approval **Source:** Capital IQ

Disclosed Deal Volume and Value of U.S. Transactions

Number of Transactions January YTD '25 by Enterprise Value



If you would like to receive in-depth valuation information on specific industries, please email us by clicking here:



Representative Sub-US\$2B Transactions During January 2025

| Target | | | Buyer | | Seller | Financial Information | | | |
|--|--|------------------------|----------------------------------|---------|--|-----------------------|---------------|---------------|----------------|
| Name | Description | Sector | Name | Country | Name | Size (US\$M) | % Acquired | EV/ EBITDA | EV/ Revenue |
| shutterstsck* | * Offers a platform for licensing of high-quality 3D models, videos, music, photographs, vectors and illustrations | Communication Services | getty images [®] | USA | - | \$1,550.9 | 100.0% | 9.7x | 1.6x |
| MAVERICK NATURAL RESOURCES | Develops and produces oil and natural gas, focusing on responsible production and strategic growth in Texas and Oklahoma | Energy | DIVERSIFIED energy | USA | EIG | \$1,244.5 | 100.0% | 3.3x | - |
| Medical Centers Output Medical Centers | Provides occupational healthcare services, including work injury care, physical therapy, and pre-employment testing, across multiple locations in the US | Healthcare | Concentra® | USA | - | \$265.0 | 100.0% | 9.4x | 2.0x |
| EVERGREEN THERAGNOSTICS | * Provides theranostic radiopharmaceutical manufacturing, research, and clinical development for cancer treatments | Healthcare | LANTHEUS | USA | CLUB degli INVESTITORI | \$1,002.5 | 100.0% | - | - |
| 4 UPFRONT | * Operates data analytics platform to determine how to schedule and allocate resources in medical practices | Healthcare | HealthCatalyst | USA | BAIRD | \$112.2 | 100.0% | - | - |
| Accolade Personalized Healthcare | * Provides access to quality primary care, mental health support, and expert medical opinions | Healthcare | transcarent | USA | Ben Franklin Technology PArtners Southeastern Pennsylvania | \$855.0 | 100.0% | - | 1.4x |
| AUT ON OMY | * Provides innovative autonomous systems, advanced optics, and resilient energy solutions | Industrials | REDWIRE | USA | Industrial Partners | \$925.0 | 100.0% | 12.8x | 4.2x |
| Walmart > Advanced Systems & Robotics | Develops and implements advanced automation and robotic technologies to enhance Walmart's supply chain and in-store operations | Industrials | *symbotic* | USA | Walmart > | \$550.0 | 100.0% | - | - |
| vistar media | * Develops and operates advertising software solutions for the analysis of consumer behavior | Information Technology | T Mobile | USA | - | \$625.0 | 100.0% | - | - |
| mparticle | Offers a customer data platform for multi-channel consumer brands | Information Technology | ROKT | USA | - | \$300.0 | 100.0% | - | - |
| SMARTCOVER WE'VE GOT IT COVERED | Develops real-time remote monitoring systems and data analysis systems for water and wastewater industries | Information Technology | Badger Meter | USA | XPV | \$185.0 | 100.0% | - | 5.3x |

6

Source: Capital IQ

^{*}Announced transactions pending approval and other customary closing conditions

Sign up for M&A Insights

We deliver sector-specific intelligence designed specifically for industry leaders, private equity firms, and their advisors. Our industry reports and featured articles deliver real-time access to key industry data, including:



Emerging industry trends

Quarterly reports covering 30+ industries

Monthly reports for the U.S., Mexico, and Colombia Transaction analysis and market trends

Valuable insights for industry leaders

Receive email updates with our proprietary data, reports, and insights as they are published for the industries that matter to you the most

SUBSCRIBE

For over 25 years, Seale & Associates has served leading public and private companies from around the world and operating in a broad range of industries with a high level of quality, integrity and independence while presenting innovative ideas and trusted solutions to address their most complex dealings

Years of Experience +\$50B

Closed Transactions Globally

Services & Solutions

Mergers & Acquisitions

Divestitures

Joint Ventures / Alliances

Recapitalizations

Due Diligence / Support

Expert Witness Testimony

Corporate Finance Advisory

Strategy Consulting

Trusted Advisor to Leading Companies Worldwide

We have worked repeatedly with many of the most well-known and respected companies in the world...



















privately held companies.



...as well as with many private equity funds, family-offices and





















































Representative Global Engagements

























































































Washington, D.C. | Miami | Mexico City | Monterrey | San Luis Potosi




JAMES A. SEALE President and Founder | Washington, D.C.





+1 (703) 623-9253

32+ years of global M&A experience, Attorney, CPA Arthur Andersen, and Professor of Global Investment Banking at George Washington University University of Virginia - JD University of Kentucky - BS in Accounting



SERGIO GARCIA DEL BOSQUE Managing Director | Mexico City, Mexico



+52 (55) 8000-7463

16+ years of global M&A experience IPADE - MBA Instituto Tecnologico y de Estudios Superiores de Monterrey -Industrial Engineering



CARLOS HERNANDEZ GOUDET Managing Director | San Luis Potosi, Mexico





+1 (571) 482-3432

15+ years of global M&A experience Columbia University - MBA Instituto Tecnologico y de Estudios Superiores de Monterrey -Industrial Engineering



BRETT M. CARMEL

Senior Managing Director and Co-founder | Miami, FL





+1 (703) 294-6530

25+ years of global M&A experience and Professor of M&A at Johns Hopkins University The George Washington University - MBA International Business and MA - International Affairs University of Florida - BA in Political Science with High Honors



ROBERT E. WHITNEY Managing Director | Washington, D.C.





+1 (703) 801-8939

20+ years of global M&A experience, CPA Deloitte & Touche, Corporate Audit and Assurance Services University of Richmond - BS Business Administration in Accounting



FELIPE BUENO Senior Director | Monterrey, Mexico





+52 (84) 4432-4444

32+ years with Grupo Industrial Saltillo with experience as Director, Corp. Dev. and extensive global commercial experience

Instituto Tecnologico y de Estudios Superiores de Monterrey -MBA and degree in Industrial Engineering

Please contact us if you would like further information about M&A trends and/or specific transaction multiples for your industry. © Seale & Associates



Seale & Associates

Creative Solutions. Trusted Advice.